HP LaserJet Enterprise 500 MFP M525f



Ordering Information

Commercial model number: CF117A (BGJ) CF117A (201/Gov't) CF117A (AAZ/220 volt model)

Canada model number: CF117A

Sidebar

In the box:

Print cartridge⁵
Support flyer
Power cord
Software and documentation
on CD-ROM
Getting started guide
Wall poster
Built-in automatic two-sided
printing accessory
HP Jetdirect Gigabit Ethernet
embedded print server
Embedded HP HighPerformance Secure Hard
Built-in fax
Fax cable

Software:

Windows Installer
HP PCL 6 discrete driver
Mac Installer
HP Postscript emulation driver

Standard warranty:

1 year, onsite warranty with 1 year technical phone support, chat, and e-mail

Replaces

HP LaserJet CC476A
M3035 Compare
Multifunction
Printer
HP LaserJet CC477A
M3035xs Compare
Multifunction
Printer

HP Care Pack Options

Recommended Care Pack Services

Installation with Network Setup Service

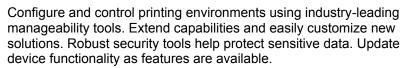
U2010E

Streamline business workflows, using a desktop-size MFP that features an 8-inch color touchscreen.

Increase productivity. Manage jobs directly on the 8-inch color touchscreen. Help save time and money, using a high-capacity HP LaserJet toner cartridge. Large paper capacity reduces downtime. Print from virtually anywhere with HP ePrint.



Accelerate performance. Use customizable HP Quick Sets to launch one-touch workflows. Preview and edit scans on the large touchscreen for digital sending to email, fax or network folder. Automatically remove blank pages from scanned files.





Enlarge Image

Help conserve resources and achieve corporate environmental goals. HP Auto-On/Auto-Off Technology helps reduce energy use. Easily manage printing policies with HP EcoSMART Fleet. Save paper, using automatic two-sided printing and PIN printing.

Compatible Operating Systems

Standard Desktop

Windows XP	SP2+
Windows Server 2003	SP1+
Windows Server 2008	32/64-bit
Windows Vista®	*
Windows® 7	*
Windows® 8	*
Mac OS	Mac OS X v 10.5, 10.6, 10.7
Other	For the latest operating system support see: Citrix and Windows Terminal Services (hp.com/go/upd); Novell (novell.com/iprint); Linux (hplip.net); UNIX (hp.com/go/unix, hp.com/go/unixmodelscripts, hp.com/go/jetdirectunix_software); SAP device types (hp.com/go/sap/drivers, hp.com/go/sap/print); HP ePrint Mobile Driver (hp.com/go/eprintmobiledriver)

Additional Information

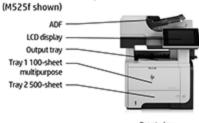
Sales	<u>www.hp.com</u>
	Data Sheet 4AA4-1614ENUC
Technical Support	www.hp.com/support
Third-party solutions	www.hpgsc.com
Reseller	http://hp.com/partners/us
Services	http://www.hp.com/go/services
Supplies and accessories	www.hp.com
Battlecards	M525 Battlecard

Next Business Day Onsite: 3	U5X53E	Competitive Comparisons	M525 vs. Lexmark X464de MFP M525 vs. Xerox Phaser 3635 MFP X
years		Guides and Brochures	Solutions & Features Guide 4AA4-0317ENW HP FutureSmart 2 Q3_2012
Optional Care P Installation with Network Setup Service	U2010E		M525 Product Overview M525 M575 Replacement Upgrade HPCartridgesWhyBuy Guide Q3 2012 HP Web Jetadmin 4AA4-1441ENW
Same Day	U5X58E	White Papers	HP DSS 4.25
Onsite, Standard Business	USASSE	Brand Specifications	
Hours: 3 years		PRINTER	
Same Day Onsite, Standard Business Hours: 4 years	U5X60E	AIO/MFP Functions	Black and white printing, black and white copying, color scanning, black and white faxing, digital sending, easy access USB drive, convenience stapler (optional advanced digital send, wireless)
Same Day Onsite,	U5X63E	Print Speed Black, Letter:	Seria, Wileless)
Standard		ISO/Best Quality	Up to 42 ppm ⁶
Business		First Page Out	As fast as 8.5 sec from Ready mode
Hours: 5 years		Processor	800 MHz
•		Paper Trays, Std	2
Same Day	U5X59E	Paper Trays, Max	4
Onsite, Extended		Input Capacity, Std	600 sheets
Business		Input Capacity, Max	1,600 sheets
Hours: 3 years		Output Capacity, Std	250 sheets
•		Output Capacity, Max	250 sheets
Same Day	U5X61E	Envelope Input, Std	10
Onsite,		Envelope Feeder	No
Extended		Two-Sided Printing	Automatic (standard)
Business Hours: 4 years Same Day Onsite, Extended Business Hours: 5 years	U5X62E	Typefaces	105 internal TrueType fonts scalable in HP PCL, 92 internal scalable fonts in HP Postscript Level 3 emulation (Euro symbol built-in); 1 internal Unicode Fonts (Andale Mono WorldType); 2 Internal Windows Vista 8 Fonts (Calibri, Cambria); additional font solutions available via third-party flash memory cards; HP LaserJet Fonts and IPDS Emulation available at http://
Next Business Day Onsite: 3	U5X53E		www.hp.com/go/laserjetfonts
years		Print Quality, Black Best	Up to 1200 x 1200 dpi
Next Business Day Onsite: 4 years	U5X56E	Print Resolution Technology	HP ProRes 1200 (1200 x 1200 dpi), HP FastRes 1200 (1200 dpi quality), HP Resolution Enhancement technology, 600 x 600 dpi, 300 x300 dpi
Next Business	LIEVEZE	Print Cartridges	1 (black)
Day Onsite: 5 years	U5X57E	Print Languages, Std	HP PCL 6, HP PCL 5 (HP PCL 5 driver available from the Web only), HP Postscript Level 3 emulation, native PDF printing (v 1.4)
Next Business	U5X64E	Printer Management	HP Web Jetadmin, HP Utility (Mac)
Day Onsite with DMR: 3 years		Display Type	8.0-inch (20.3 cm) touchscreen, SVGA LCD (color graphics)
Next Business	LISYZZE	SCANNER	
Day Onsite with DMR: 4 years	U5X73E	Scan Speed	Up to 52 ipm (black and white), up to 31 ipm (color) from ADF, up to 44 ppm (black and white), up to 32 ppm (color) from Normal speed,
Next Business Day Onsite	U5X74E	Scan Resolution Enhanced	letter Up to 600 dpi
with DMR: 5		Scan Resolution, Enhanced	Up to 600 dpi
years		Scan Resolution, Optical Grayscale Levels	256
		Scan Size, Max	8.5 x 14 in
Next Business Day Onsite	U5X67E		U.U A 14 III
		COPIER	


Call-to-Repair	Copy Speed, Max, Black	UP to 42 cpm
with DMR: 3 years	Copy Resolution, Black Text	Up to 600 x 600 dpi (flatbed), 300 x 600 dpi (ADF)
Next Business Day Onsite U5X68E	Copy Resolution, Black Graphics	Up to 600 x 600 dpi (flatbed), 300 x 600 dpi (ADF)
Call-to-Repair with DMR: 4 years	Copier Settings	Two-sided copying, scalability, image adjustments (darkness, contrast, background cleanup, sharpness), N-up, N or Z-ordering, content orientation, collation, booklet, job build,
Next Business Day Onsite U5X69E	Number Of Copies, Max	edge-to-edge, job storage 9,999
Call-to-Repair with DMR: 5 years	Copier Reduce/Enlarge	25–400%
Second U5X70E	Fax Speed	3 sec per page ⁸
Business Day Onsite Call-to- Repair with	Fax Resolution, Best	Up to 300 x 300 dpi (400 x 400 dpi for received faxes only)
DMR: 3 years	PC Fax Interface	Yes
	Speed Dialing, Max Numbers	100 numbers (each with 100 destinations)
Second Business Day U5X71E	Fax Forwarding	Yes
Onsite Call-to-	Fax Blocking	Yes
Repair with DMR: 4 years	DIGITAL SENDING	
Second Business Day Onsite Call-to-	Digital Sending Features, Std	Scan to e-mail; Save-to-Network Folder; Save-to-USB drive; Send to FTP; Send to LAN Fax; Send to Internet Fax
Repair with DMR: 5 years Post Warranty UU926PE	Digital Sending Features, Opt	Optional via HP Digital Sending Software (HP DSS); Secondary e-mail; Send to folder; Send-to-workflow; Send-to-printer; Authentication; Digital fax (send to LAN, Internet); OCR
Service, Remote User Assistance Support: 1 year	Digital Sending File Formats	Digital Send: PDF, JPEG, TIFF, MTIFF, XPS, PDF/A; Scan to easy access USB: PDF, JPEG, TIFF, MTIFF, XPS, PDF/A; Print from easy access USB: PDF, PS, Print Ready files (.prn, .pcl, .cht)
Post Warranty Service, Same	GENERAL	
Day Onsite,	Duty Cycle Monthly	Un to 75 000 name?
Standard	Duty Cycle, Monthly	Up to 75,000 pages ⁹ 2,000 to 6,000 pages ¹⁰
Business	Recommended Monthly Volume ADF Capacity	50 sheets
Hours: 1 year	Media Types	Paper (bond, color, letterhead, plain, preprinted,
Post Warranty Service, Same Day Onsite,		prepunched, recycled, rough); envelopes, labels, cardstock, transparencies, user-defined
Extended Business Hours: 1 year	Media Sizes, Std	Tray 1: Letter, legal, statement, executive, oficio, 3 x 5 in, 4 x 6 in, 5 x 7 in, 5 x 8 in, envelopes (No. 9, No. 10, Monarch); Tray 2, optional 500-sheet tray (3, 4): letter, legal, statement, executive, oficio, 5 x 7, 5 x 8
Post Warranty Service, Next Business Day Onsite: 1 year	Media Sizes, Std, Metric	Tray 1: A4, A5, A6, RA4, B5 (JIS), B6 (JIS), 10x15 cm, 16K, Postcard (JIS), DPostcard (JIS), Envelope (B5, C5, C6, DL); tray 2, optional 500-sheet tray (3, 4): A4, A5, A6, RA4, B5 (JIS), B6
Post Warranty Service, Next Business Day		(JIS), 10x15 cm, 16K, Postcard (JIS), DPostcard (JIS)
Onsite with DMR: 1 year	Media Sizes, Custom	Tray 1: 3 x 5 in to 8.5 x 14 in; tray 2, optional 500-sheet tray (3, 4): 4.1 x 5.8 in to 8.5 x 14 in
Post Warranty Service, Next	Media Sizes, Custom, Metric	Tray 1: 76 x 127 to 216 x 356 mm; tray 2, optional 500-sheet tray (3, 4): 105 x 148 to 216 x 356 mm
Business Day Onsite Call-to- Repair with	Media Weights	Tray 1: 14 to 53 lb (straight-through paper path for special media and heavier stock); tray 2, optional 500-sheet tray (3, 4): 14 to 32 lb
DMR: 1 year	Media Weights, Metric	Tray 1: 52 to 199 g/m² (straight through paper path for special media); tray 2, optional 500-

	sheet tray (3, 4): 52 to 120 g/m²
Connectivity, Std	2 Hi-Speed USB 2.0 Host, Hi-Speed USB 2.0 Device, Gigabit Ethernet 10/100/1000T network, Foreign Interface, Hardware Integration Pocket, 2 Internal USB Host, fax
Connectivity, Opt	HP Jetdirect wireless print servers
Mobile Printing Capability	HP ePrint, Apple AirPrint™
Memory, Std	1 GB
Memory, Max	1 GB
Hard Disk Drive	Standard, embedded HP High-Performance Secure Hard Disk, minimum 250 GB; AES 128 hardware encryption or greater; Secure erase capabilities (Secure File Erase-Temporary Job Files, Secure Erase-Job Data, Secure ATA Erase-Disk)
Power Supply Type	Built-in power supply
Power Supply Required	110-volt input voltage: 100 to 127 VAC (+/- 10%), 50/60Hz (+/- 2 Hz), 8.5 A; (Option #AZZ) 220-volt input voltage: 220 to 240 VAC (+/- 10%), 50/60Hz (+/- 2 Hz), 4.5 A (Not dual voltage, power supply varies by part number with # Option code identifier)
Power Consumption	780 watts (Printing), 785 watts (Copying), 30
·	watts (Ready), 9.6 watts (Sleep), 0.9 watts (Auto-Off), 0.2 watts (Off) ¹¹
Typical Electricity Consumption (TEC)	watts (Ready), 9.6 watts (Sleep), 0.9 watts
•	watts (Ready), 9.6 watts (Sleep), 0.9 watts (Auto-Off), 0.2 watts (Off) ¹¹
Typical Electricity Consumption (TEC)	watts (Ready), 9.6 watts (Sleep), 0.9 watts (Auto-Off), 0.2 watts (Off) ¹¹ 4.016 kWh/Week
Typical Electricity Consumption (TEC) ENERGY STAR® Qualified	watts (Ready), 9.6 watts (Sleep), 0.9 watts (Auto-Off), 0.2 watts (Off) ¹¹ 4.016 kWh/Week Yes
Typical Electricity Consumption (TEC) ENERGY STAR® Qualified Mac Compatible	watts (Ready), 9.6 watts (Sleep), 0.9 watts (Auto-Off), 0.2 watts (Off) ¹¹ 4.016 kWh/Week Yes Yes 20.3 x 28.2 x 22.7 in (maximum), ¹² 20.3 x 21.6 x
Typical Electricity Consumption (TEC) ENERGY STAR® Qualified Mac Compatible Dimensions (W x D x H)	watts (Ready), 9.6 watts (Sleep), 0.9 watts (Auto-Off), 0.2 watts (Off) ¹¹ 4.016 kWh/Week Yes Yes 20.3 x 28.2 x 22.7 in (maximum), ¹² 20.3 x 21.6 x 22.7 in (minimum)
Typical Electricity Consumption (TEC) ENERGY STAR® Qualified Mac Compatible Dimensions (W x D x H) Weight	watts (Ready), 9.6 watts (Sleep), 0.9 watts (Auto-Off), 0.2 watts (Off) ¹¹ 4.016 kWh/Week Yes Yes 20.3 x 28.2 x 22.7 in (maximum), ¹² 20.3 x 21.6 x 22.7 in (minimum) 65.8 lb 516 x 717 x 576 mm (maximum), ¹² 516 x 547 x
Typical Electricity Consumption (TEC) ENERGY STAR® Qualified Mac Compatible Dimensions (W x D x H) Weight Dimensions, Metric	watts (Ready), 9.6 watts (Sleep), 0.9 watts (Auto-Off), 0.2 watts (Off) ¹¹ 4.016 kWh/Week Yes Yes 20.3 x 28.2 x 22.7 in (maximum), ¹² 20.3 x 21.6 x 22.7 in (minimum) 65.8 lb 516 x 717 x 576 mm (maximum), ¹² 516 x 547 x 576 mm (minimum)
Typical Electricity Consumption (TEC) ENERGY STAR® Qualified Mac Compatible Dimensions (W x D x H) Weight Dimensions, Metric Weight, Metric Shipping Dimensions Shipping Weight	watts (Ready), 9.6 watts (Sleep), 0.9 watts (Auto-Off), 0.2 watts (Off) ¹¹ 4.016 kWh/Week Yes Yes 20.3 x 28.2 x 22.7 in (maximum), ¹² 20.3 x 21.6 x 22.7 in (minimum) 65.8 lb 516 x 717 x 576 mm (maximum), ¹² 516 x 547 x 576 mm (minimum) 29.8 kg
Typical Electricity Consumption (TEC) ENERGY STAR® Qualified Mac Compatible Dimensions (W x D x H) Weight Dimensions, Metric Weight, Metric Shipping Dimensions Shipping Weight Shipping Dimensions, Metric	watts (Ready), 9.6 watts (Sleep), 0.9 watts (Auto-Off), 0.2 watts (Off) ¹¹ 4.016 kWh/Week Yes Yes 20.3 x 28.2 x 22.7 in (maximum), 12 20.3 x 21.6 x 22.7 in (minimum) 65.8 lb 516 x 717 x 576 mm (maximum), 12 516 x 547 x 576 mm (minimum) 29.8 kg 28.9 x 23.6 x 24.1 in
Typical Electricity Consumption (TEC) ENERGY STAR® Qualified Mac Compatible Dimensions (W x D x H) Weight Dimensions, Metric Weight, Metric Shipping Dimensions Shipping Weight	watts (Ready), 9.6 watts (Sleep), 0.9 watts (Auto-Off), 0.2 watts (Off) ¹¹ 4.016 kWh/Week Yes Yes 20.3 x 28.2 x 22.7 in (maximum), ¹² 20.3 x 21.6 x 22.7 in (minimum) 65.8 lb 516 x 717 x 576 mm (maximum), ¹² 516 x 547 x 576 mm (minimum) 29.8 kg 28.9 x 23.6 x 24.1 in 79.3 lb
Typical Electricity Consumption (TEC) ENERGY STAR® Qualified Mac Compatible Dimensions (W x D x H) Weight Dimensions, Metric Weight, Metric Shipping Dimensions Shipping Weight Shipping Dimensions, Metric	watts (Ready), 9.6 watts (Sleep), 0.9 watts (Auto-Off), 0.2 watts (Off) ¹¹ 4.016 kWh/Week Yes Yes 20.3 x 28.2 x 22.7 in (maximum), ¹² 20.3 x 21.6 x 22.7 in (minimum) 65.8 lb 516 x 717 x 576 mm (maximum), ¹² 516 x 547 x 576 mm (minimum) 29.8 kg 28.9 x 23.6 x 24.1 in 79.3 lb 733 x 600 x 613 mm
Typical Electricity Consumption (TEC) ENERGY STAR® Qualified Mac Compatible Dimensions (W x D x H) Weight Dimensions, Metric Weight, Metric Shipping Dimensions Shipping Weight Shipping Dimensions, Metric Shipping Weight, Metric	watts (Ready), 9.6 watts (Sleep), 0.9 watts (Auto-Off), 0.2 watts (Off) ¹¹ 4.016 kWh/Week Yes Yes 20.3 x 28.2 x 22.7 in (maximum), ¹² 20.3 x 21.6 x 22.7 in (minimum) 65.8 lb 516 x 717 x 576 mm (maximum), ¹² 516 x 547 x 576 mm (minimum) 29.8 kg 28.9 x 23.6 x 24.1 in 79.3 lb 733 x 600 x 613 mm 36 kg
Typical Electricity Consumption (TEC) ENERGY STAR® Qualified Mac Compatible Dimensions (W x D x H) Weight Dimensions, Metric Weight, Metric Shipping Dimensions Shipping Weight Shipping Dimensions, Metric Shipping Weight, Metric Pallet Dimensions Pallet Dimensions, Metric Pallet Weight	watts (Ready), 9.6 watts (Sleep), 0.9 watts (Auto-Off), 0.2 watts (Off) ¹¹ 4.016 kWh/Week Yes Yes 20.3 x 28.2 x 22.7 in (maximum), 12 20.3 x 21.6 x 22.7 in (minimum) 65.8 lb 516 x 717 x 576 mm (maximum), 12 516 x 547 x 576 mm (minimum) 29.8 kg 28.9 x 23.6 x 24.1 in 79.3 lb 733 x 600 x 613 mm 36 kg 47.2 x 31.5 x 78.3 in 1200 x 800 x 1989 mm 525.1 lb
Typical Electricity Consumption (TEC) ENERGY STAR® Qualified Mac Compatible Dimensions (W x D x H) Weight Dimensions, Metric Weight, Metric Shipping Dimensions Shipping Weight Shipping Weight Shipping Weight, Metric Shipping Weight, Metric Pallet Dimensions, Metric	watts (Ready), 9.6 watts (Sleep), 0.9 watts (Auto-Off), 0.2 watts (Off) ¹¹ 4.016 kWh/Week Yes Yes 20.3 x 28.2 x 22.7 in (maximum), 12 20.3 x 21.6 x 22.7 in (minimum) 65.8 lb 516 x 717 x 576 mm (maximum), 12 516 x 547 x 576 mm (minimum) 29.8 kg 28.9 x 23.6 x 24.1 in 79.3 lb 733 x 600 x 613 mm 36 kg 47.2 x 31.5 x 78.3 in 1200 x 800 x 1989 mm
Typical Electricity Consumption (TEC) ENERGY STAR® Qualified Mac Compatible Dimensions (W x D x H) Weight Dimensions, Metric Weight, Metric Shipping Dimensions Shipping Weight Shipping Weight Shipping Weight, Metric Pallet Dimensions Pallet Dimensions, Metric Pallet Weight	watts (Ready), 9.6 watts (Sleep), 0.9 watts (Auto-Off), 0.2 watts (Off) ¹¹ 4.016 kWh/Week Yes Yes 20.3 x 28.2 x 22.7 in (maximum), 12 20.3 x 21.6 x 22.7 in (minimum) 65.8 lb 516 x 717 x 576 mm (maximum), 12 516 x 547 x 576 mm (minimum) 29.8 kg 28.9 x 23.6 x 24.1 in 79.3 lb 733 x 600 x 613 mm 36 kg 47.2 x 31.5 x 78.3 in 1200 x 800 x 1989 mm 525.1 lb

HP LaserJet Enterprise 500 MFP M525







Rear view

Jetdirect Products

HP Jetdirect 2800w NFC/Wireless Direct Accessory (J8029A)

HP Jetdirect ew2500 802.11b/g Wireless Print Server (J8021A)

HP Jetdirect 2700w USB Wireless Print Server (J8026A)

Accessories

HP Digital Sending Software

HP Digital Sending Software (T1936AA)

HP Universal Print Driver for Windows 5.2

HP Universal Print Driver for Windows (J7980A/J7981A)

Cables

HP Hi-Speed USB Cable (6 ft./1.8 m) (Q6264A) (Discontinued)

Paper-handling accessories

HP LaserJet 500-sheet Feeder/Tray (CE530A)

HP LaserJet MFP M525 Cabinet (CF338A)

HP Staple Cartridge Pack (Q7432A)

Maintenance kits

HP 100 ADF Roller Replacement Kit (L2718A)

LaserJet font solutions

HP BarCode Printing Solution (HG271TT)

HP MICR Printing Solution - USB (HG277TT)

HP BarCodes and More v.2 - USB (HG281TS)

HP Scalable BarCodes v.2 - USB (HG282TT)

HP MICR Font v.2 - USB (HG283TS)

Compatible Supplies

HP LaserJet Cartridges and Kits

HP 55A Black Original LaserJet Toner Cartridge (CE255A)

HP 55X High Yield Black Original LaserJet Toner Cartridge (CE255X)

HP 55X 2-pack High Yield Black Original LaserJet Toner Cartridges (CE255XD)

Compatible Paper Products

Top Recommended Papers

HP Multipurpose Paper				
8.5 x 11 in	20 lb	500 sheets	<u>HPM1120R</u>	
8.5 x 11 in	20 lb	5,000 sheets (10 reams)	<u>HPM1120C</u>	
8.5 x 14 in	20 lb	500 sheets	<u>HPM1420</u>	

HP Brochure and Presentation Papers

HP Premium Glossy Presentation Paper				
8.5 x 11 in	32 lb	250 sheets	<u>CG988A</u>	
HP Laser Glossy Tri-fold Brochure Paper				
8.5 x 11 in	40 lb	150 sheets	Q6612A	
HP Laser Glossy Brochure Paper				
8.5 x 11 in	52 lb	100 sheets	Q6608A	
8.5 x 11 in	40 lb	150 sheets	<u>Q6611A</u>	

HP Everyday Papers

TIF Everyday Fapers				
HP Premium Choice Laser Paper				
8.5 x 11 in	32 lb	500 sheets	HPU1132	
HP LaserJet Paper				
8.5 x 11 in	24 lb	500 sheets	HPJ1124	
8.5 x 11 in	24 lb	2,500 sheets (5 reams)	HPJ115R	
HP All-in-One Printing Paper				
8.5 x 11 in	22 lb	500 sheets	HPT1122	
8.5 x 11 in	22 lb	2,500 sheets	<u>HPT115</u>	
HP Multipurpose Paper				
8.5 x 11 in	20 lb	500 sheets	HPM1120R	
8.5 x 11 in	20 lb	5,000 sheets (10 reams)	<u>HPM1120C</u>	
8.5 x 11 in	20 lb	2,500 sheets (5 reams)	HPM115RC	
8.5 x 11 in, 3-hole punch	20 lb	500 sheets	<u>HPM113H</u>	
8.5 x 14 in	20 lb	500 sheets	<u>HPM1420</u>	
HP Office Paper				
8.5 x 11 in	20 lb	2,500 sheets (5 reams)	HPC115RC	
8.5 x 11 in	20 lb	5,000 sheets (10 reams)	HPC8511C	
8.5 x 14 in	20 lb	500 sheets	HPC8514	
8.5 x 11 in	20 lb	500 sheets	<u>HPC8511R</u>	

HP Recycled Paper

8.5 x 11 in	20 lb	500 sheets	HPE1120R		
8.5 x 11 in	20 lb	5,000 sheets (10 reams)	<u>HPE1120C</u>		
HP Business Copy Paper					
8.5 x 11 in	20 lb	500 sheets	HPBC11		
HP Everyday Copy and Print Paper					
8.5 x 11 in	20 lb	500 sheets	<u>HPA510</u>		

The information contained herein is subject to change without notice. The only warranties for HP products and services are set forth in the express warranty statements accompanying such products and services. Nothing herein should be construed as constituting an additional warranty. HP shall not be liable for technical or editorial errors or omissions contained herein.

- 1. HP LaserJet 55X Black Toner Cartridge not included; please purchase separately.
- 2. Requires an Internet connection to the printer. Feature works with any connected Internetand email-capable device. Print times may vary. For a list of supported documents, and image types, see http://www.hp.com/go/eprintcenter. And for additional solutions, see http:// www.hp.com/go/mobile-printing-solutions.
- 3. HP Auto-On and Auto-Off Technology capabilities subject to printer and settings; may require a firmware upgrade.
- 4. HP EcoSMART Fleet must be purchased separately.
- 5. Average cartridge yield: 6,000 standard pages. Declared yield value in accordance with ISO/ IEC 19752. Actual yields vary considerably based on images printed and other factors. For more information, visit www.hp.com/go/learnaboutsupplies.
- 6. Measured using ISO/IEC 24734, excludes first set of test documents. For more information see http://www.hp.com/go/printerclaims. Exact speed varies depending on the system configuration, software application, driver and document complexity.
- 7. Scan speeds measured from ADF. Actual processing speeds may vary depending on scan resolution, network conditions, computer performance and application software.
- 8. Based on standard ITU-T test image #1 at standard resolution. More complicated pages or higher resolution will take longer and use more memory.
- 9. Duty cycle is defined as the maximum number of pages per month of imaged output. This value provides a comparison of product robustness in relation to other HP LaserJet or HP Color LaserJet devices, and enables appropriate deployment of printers and MFPs to satisfy the demands of connected individuals or groups.
- 10 . HP recommends that the number of printed pages per month be within the stated range for optimum device performance, based on factors including supplies replacement intervals and device life over an extended warranty period.
- 11 . Power requirements are based on the country/region where the printer is sold. Do not convert operating voltages; this will damage the printer and void the product warranty. Power consumption in Auto-Off mode depends on customer network switch capability, user configuration and network activity. Off-mode power may vary while checking network packets for print jobs.
- 12 . Stapler cover closed, ADF jam door closed, multipurpose tray open, extension out, legal extension flipped